

MID-CENTURY MODERN ARCHITECTURE IN WASHINGTON STATE



MICHAEL HOUSER

State Architectural Historian DAHP - Olympia, WA



1950-1990

Flat or shallow pitched roof with dentillated our outward projecting fascia boards

Clearstory windows

Corner, butt jointed windows

Emphasis on horizontality

Plan developed using strong geometric shapes arranged in distinct zones

Sheathing can range from horizontal wood siding to brick, stone and/or concrete block


Broad deep overhanging eaves


De-emphasised entry

Stricker House I Seattle, 1968




History





The Natural House 1954




House Beautiful October 1959







Taliesen Fellowship 1941





Residential Examples





Tracey House Normandy Park, 1955

Brandes House Issaquah, 1952



Redfern House Seattle, 1962

Riley House Seattle, 1965



Residential Examples



Meakowa House Seattle, 1967





Taylor House Sammamish, 1965



House University Place, c.1965



WRIGHTIAN Multi-Family Examples



Drumlin Apartments Tacoma, 1965



Four Unit Townhouse Seattle, 1978



Ecclesiastical Examples



Faith Lutheran Church Sequim, 1974



LDS Church Tacoma, 1968



LDS Institute of Religion Seattle, 1961



LDS First Ward Bellevue, 1962



Commercial Examples





Building Kennewick, c.1975





National Bank of Commerce Aberdeen, 1969

Bank of Vancouver, c.1969